Portfolio of Daniel Reif


A selection of my recent work.

Showcasing my skills in:

- Webdesign
- Graphic Design
- Illustration
- WordPress

danielreif.eu
instagram.com/dani_re0
instagram.com/viel.gestaltig


Isometric Vector



Inspired by brutalist and other architecture that works primarily with raw concrete.

The aim was to create visually pleasing compositions out of repeating modules.

Affinity Designer, Photoshop, Illustrator




2D Illustrations



An ensemble of houses, a street lined with old buildings, a small village and other clusters of housing space provide endless ideas for simplified architectural illustrations. These focus on visually appealing arranged shapes and selected colours.

Affinity Designer, Photoshop, Illustrator



Book layout **for** print



For the coffee table book "Einfach schön & vollkommen entspannt" that showcases various exterior and interior architecture solutions in the realm of wellness, I designed the grid and layout.

Eeach page evolves around the center, gravitating towards it. This highlights the idea of a holistic approach that is reflected in the presented architecture. Different colours and fonts designate different categories within the book.

InDesign, Photoshop



Bauernbadl Bad Schörgau



Tredition als Bauernhad, einquisettet in die gelebte Kultur der Samer Bergbauern, Die hauseigene Quelle wurde bereits 1624 als Heilquelle erwährt. Das historische Basersbad mit Zuberzellen arbeitet mit dem Was-

sich Anwendungs- und Massageräume.

die beiden Geschosse. Die Form der Treppe und die Biedenden Raumfolgen nehmen Bezug zum Thoma Wasser, Der Eingang in den Badibereich erfolgt über eine Wand mit Rankenmuster, abgefeltet aus dem historiser aus dem Quellursprung und dem Anwen- schen Glebelornament des Bauernbads, Der dungsangebot nund um die Samer Latsche. Haum wurde mit beimischer Lärche ausge-Meidet, die Anwendungsprodukte werden Das Endgeschoss besteht aus dem Eingangs- dort auf handgeschmiedeten Nägeln aus bereich mit Berafung und den Räumlichkeiten Schwarzstahl ausgestellt. Ein mit Zirbendes Bauernbadis, im Obergeschoss befinden schindeln ausgekleideter Ruberaum ergänzt.

Geneva Wellness Center







tendo Gabaudo biolet 3.000 Quadratmotor Ruhe and Entapanning am Genfor See.

Inner- und Außenbilder, ein Hammann, Spangangs, Einer hohen Wiedererkennungswert. und Entspannungsbereich, zwei Restaurants hat das farbige Masaikmuster, das sich über Tassade hindurch sichtber, diese Mashrabiya- Winnepumpen befrieben, die 100 Prozent Focuade fligt clot mit geometrischen, sechseckigen Motiven harmonisch in die Mürme des Außenbeckens zu erfüllten, wird bestehende Umgebung ein und interpretiert das Wasser über Nacht anderweitig gelagert.

Dieses zeitzendssische, prientellschanns- die Identität des Ortes ses. Das innere bietet sine altegorische Synthese von Orlent und Okzident. Ein Teil das inne nbereichs auf drei Chenne befindet sich unterhalb des Hauptein und eine Panarumatorrasse gewührtersten die Wünde erstreckt. Graue Fliesen station im ein einmaliges Wellnesseriebnis, das eigent- Kontrast dazu und unterstützen die räumliche Siche Debäudes wird durch eine weiße Befan- Nüchternheit. Mittielle des Seewassers werden nachhaltige Exergie gewährleisten. Um die

30

Cover Art

Various covers I created for digital releases on streaming services.


Affinity Designer + Publisher, Photoshop, Illustrator, InDesign











Poster Real & Concepts




Regularly I challenge myself to create interesting posters that combine several of my skills. Usually it starts with an abstract illustration for a given theme that I then combine with typopgraphic elements resulting in a simple yet effective combination.

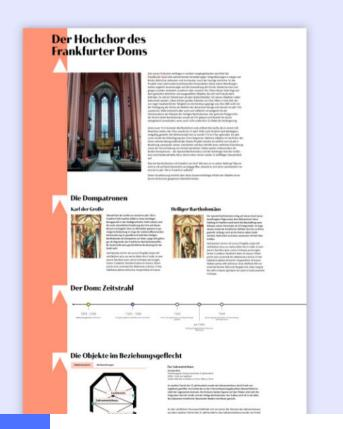
This way I am both able to improve and find new approaches on how to employ my skills effeciently.

Affinity Designer + Publisher, Photoshop, InDesign






Web project: Dome Frankfurt



During my studies in the humanities with a focus on aesthetic theory and art history I research a lot of different topics. I try to come up with ways to visualize the results them. In this case, I started to conceptualize a website that explains the relations between objects in the choir of the Frankfurt cathedral. As many of these show depictions of Saint Bartholomew and Charlemagne. The goal was to emphasize their history and making an otherwise off limits part accessible digitally.

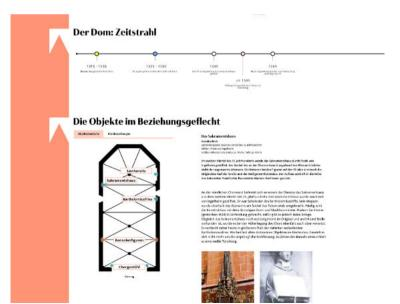
Affinity Designer/ Publisher, Illustrator, Photoshop, HTML, CSS3, JS

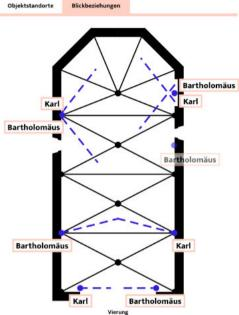


The site features the main landing page with all the necessary information that can be expanded upon by following links to the "built-in" lexicon of important keywords or by accessing the in-depth texts.

The color scheme vaguely follows the colors of the actual architecture. Elements of gothic appearance help structure the site.

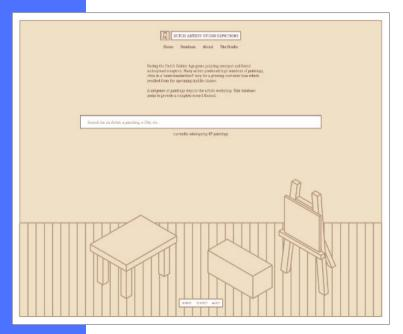
beta.gedankenwall.com/wordpress/ (WIP)





Exploring ways to show relations within the choir based on a vector ground plan meant to be interactive on the final site.


Web project: **Dut**ch genre art



For a class at university, I wrote a paper about depictions of studios in Dutch genre painting of the 16th/17th century. During this time this sujet was explored and gained rapid popularity among artists and buyers. There is no easily accessible index available however. For this reason, I began a concept for a database site that offers quick information while at the same time offering deeper insight into the reality of these paintings in general.

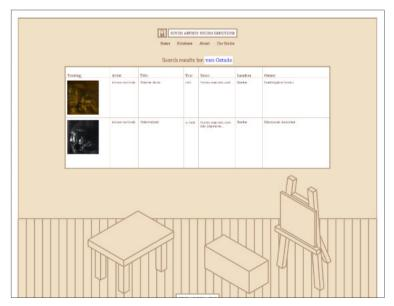
Affinity Designer, Adobe Xd, Illustrator, Photoshop

Adobe Xd prototype link




The site features isometric elements as a way to highlight the spatial nature of the paintings (they show spaces after all). It is centered within a frame (all paintings in one place) and takes up colors of raw canvas, discolored linseed oil and old paper. It is an archive in the end.









The logo is drawn by a single line. Highlighting the process, forming an easel - an element present in all paintings and refers to the "serial character".

Concept: nonfini.de







Fully designed and developped theme for a personal project not yet released.

Nonfini will release manually screen printed t-shirts on a regular basis. The concept of the "non-finished" is reflected by the style of the site. Clothing only really starts to make sense once an individual wears it, thus completing it, or rather building and adding to its history. Thus it is nonfini. The wearer makes it.

















Several icons I designed for the site.




Adobe CC, Wordpress, PHP, HTML, CSS, JS

nonfini.de (soon)










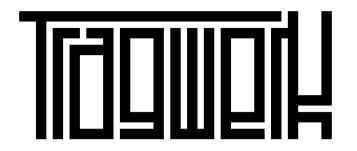
The website is part of an entire concept with wordmark, logo, illustrations, etc. developped by myself.

Typographic Experiments

These are typographic experiments that usually follow a specific idea - mostly based on a single word. I create all the shapes and the resulting letters from scratch.

Handsketching, Affinity Designer, Illustrator





TRAGUERK TRAGUERK TRAGUERK

Skytopia Instagram Posts



Timetables and flyers specifically adapted for instagram posts. Created for electronic Tokyo-based producer Skytopia. I also designed his artist picture (left).

Affinity Designer/ Publisher, Illustrator, Photoshop










Creative Coding P5.js



Code offers many possibilities. With the javascript library p5.js one can easily come up with interesting generative art. Some basic for-loops can go a long way. The examples here showcase some of my experiments - mostly playing with a fragmented aesthetic.

The works here are the direct result of code. But generated images provide a wonderful base for further editing in graphic programs or as base illustrations for other design work, such as posters or articles.

